

# ROITHNER LASERTECHNIK GMBH

WIEDNER HAUPTSTRASSE 76 IO40 VIENNA AUSTRI.
TEL. +43 I 586 52 43 -0, FAX. -44 OFFICE@ROITHNER-LASER.COM



Rev. A1

# SMC1450S

- Infrared LED
- 1450 nm, 3.0 mW
- Chip: InGaAsP, 300 x 300 μm, 1 pc.
- SMD package, 3.0 x 2.0 x 1.1
- Viewing Angle: 136°





## Description

**SMC1450S** contains one InGaAsP LED chip die mounted on a ceramic SMD package and sealed with silicone or epoxy resin. On forward bias, it emits a radiation power of typical **3.0 mW** at a peak wavelength of **1450 nm**.

### Maximum Ratings (TCASE=25°C)

Barranatar	Comple at	Val	11.24	
Parameter	Symbol	Min.	Max.	Unit
Power Dissipation	$P_D$		130	mW
Forward Current	IF		100	mA
Pulse Forward Current *1	I <sub>FP</sub>		1000	mA
Reverse Voltage	V <sub>F</sub>		5	V
Thermal Resistance	$R_{THJA}$		80	K/W
Junction Temperature	$T_J$		120	°C
Operating Temperature	$T_{CASE}$	- 40	+ 100	°C
Storage Temperature	T <sub>STG</sub>	- 40	+ 100	°C
Lead Solder Temperature *2	$T_{SLD}$		+ 250	°C

<sup>\*1</sup> duty=1%, pulse width = 10 µs

## Electro-Optical Characteristics (TCASE=25°C)

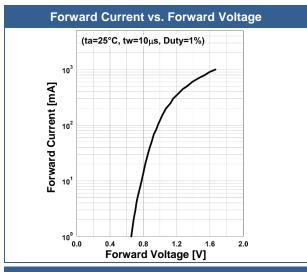
Parameter	Symbol	Conditions	Min.	Values Typ.	Max.	Unit
Peak Wavelength	$\lambda_P$	I <sub>F</sub> =50mA	1400		1500	nm
Half Width	$\Delta \lambda$	I <sub>F</sub> =50mA		110		nm
Forward Voltage	V <sub>F</sub> V <sub>FP</sub>	I <sub>F</sub> =50mA I <sub>FP</sub> =1A		0.9 1.7	1.3	V
Reverse Current	<b>I</b> <sub>R</sub>	V <sub>R</sub> =5V			10	μA
Radiated Power *1	Po	I <sub>F</sub> =50mA I <sub>FP</sub> =1A		3.0 18		mW
Radiant Intensity *2	IE	I <sub>F</sub> =50mA I <sub>FP</sub> =1A		1.0 6.2		mW/sr
Viewing Angle	<b>2θ</b> <sub>1/2</sub>	I <sub>F</sub> =50mA		136		deg.
Rise Time	<i>t</i> <sub>R</sub>	I <sub>F</sub> =50mA		30		ns
Fall Time	t⊧	I <sub>F</sub> =50mA		70		ns

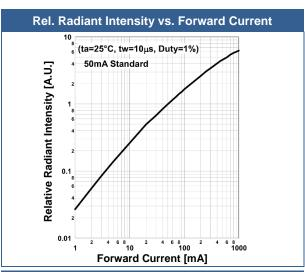
<sup>\*1</sup> measured by G8370-85

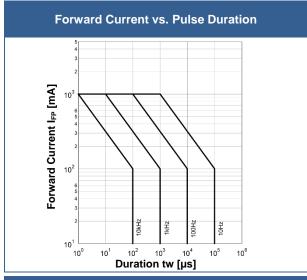
<sup>\*2</sup> must be completed within 5 seconds

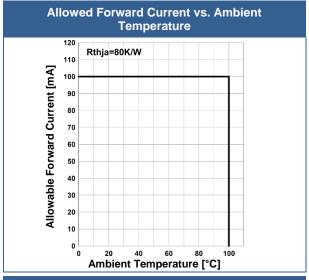
<sup>\*2</sup> measured by Ando Optical Multi Meter AQ2140 & AQ2742

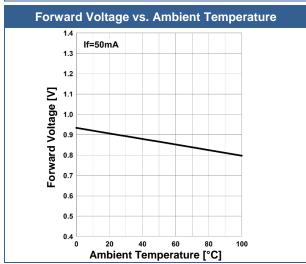
## **Typical Performance Curves**

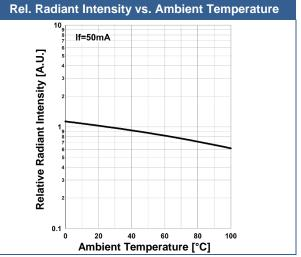










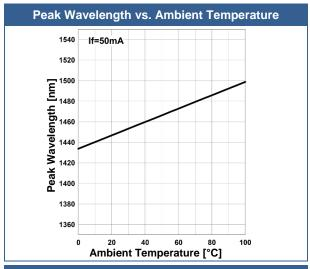


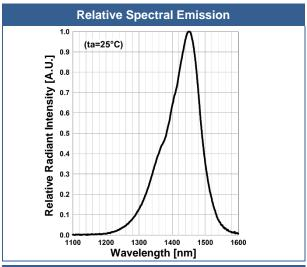


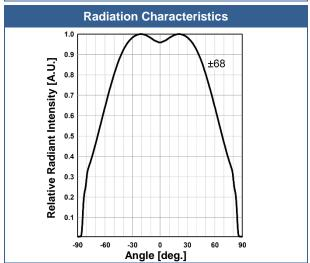
# ROITHNER LASERTECHNIK GMBH

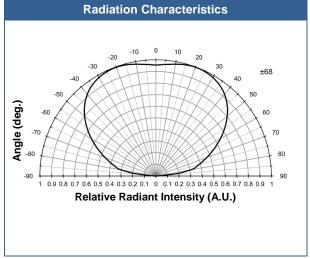
WIEDNER HAUPTSTRASSE 76 IO40 VIENNA AUSTRIA TEL. +43 I 586 52 43 -0, FAX. -44 OFFICE@ROITHNER-LASER.COM



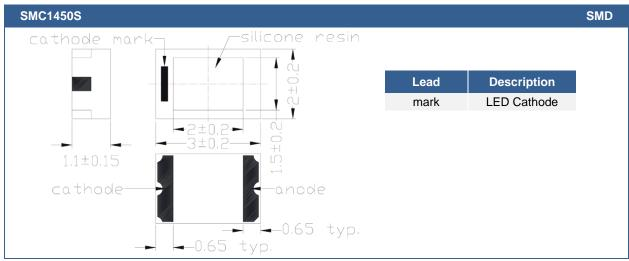








### **Outline Dimensions**



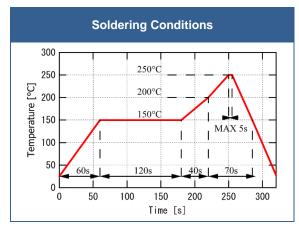
All Dimensions in mm

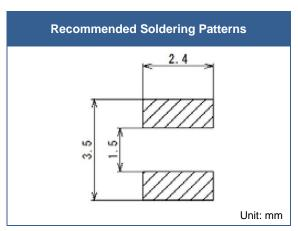
### **Precautions**

#### Soldering:

- Do avoid overheating of the LED
- Do avoid electrostatic discharge (ESD)
- · Do avoid mechanical stress, shock, and vibration
- Do only use non-corrosive flux
- Do not apply current to the LED until it has cooled down to room temperature after soldering

#### **Recommended soldering conditions:**





Above table specifies the maximum allowed duration and temperature during soldering. It is strongly advised to perform soldering at the shortest time and lowest temperature possible.

#### Cleaning:

#### Cleaning with isopropyl alcohol, propanol, or ethyl alcohol is recommended

DO NOT USE acetone, chloroseen, trichloroethylene, or MKS

DO NOT USE ultrasonic cleaners

#### Static Electricity:

**LEDs are sensitive to electrostatic discharge (ESD)**. Precautions against ESD must be taken when handling or operating these LEDs. Surge voltage or electrostatic discharge can result in complete failure of the device.

#### Radiation:

During operation these LEDs do emit light, which could be hazardous to skin and eyes, and may cause cancer. Do avoid exposure to the emitted light. Protective glasses if needed. It is further advised to attach a warning label on products/systems.

#### **Operation:**

#### Do only operate LEDs with a current source.

Running these LEDs from a voltage source will result in complete failure of the device.

Current of a LED is an exponential function of the voltage across it. Usage of current regulated drive circuits is mandatory.

# **Revisions History**

Rel.	Rel. Date	Chapter	Modification	Page
A1	2020-02	-	Initial release	-

© All Rights Reserved

The above specifications are for reference purpose only and subjected to change without prior notice