

APG2C3-WW



High Power Single Chip LED

APG2C3-WW is a high power white single chip LED in standard emitter package for general application.

Specifications

Structure: 3W high power chip
Emitting Color: white color
Optical Output: 140-160 lm
Life Time: > 30.000 hours

Lead free product - RoHS compliant



Absolute Maximum Ratings (T_a=25°C)

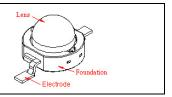
Parameter	Symbol	Value	Unit
Power Dissipation, DC	P_{D}	2.8	W
Forward Current, DC	l _F	700	mA
Pulsed Current (10% duty cycle, 100 µs kHz)	I _{FP}	1400	mA
Reverse Voltage	U_R	-5	V
Operating Temperature	T_{opr}	-40 + 65	°C
Storage Temperature	T _{stg}	-40 +100	°C
Soldering Temperature (max. 3 s)	T _{sol}	260	°C

Electro-Optical Characteristics (T_a=25°C)

Parameter	Symbol	Condition	Min.	Тур.	Max.	Unit
Forward Current	I _F		-	700	-	mA
Viewing Angle	φ	$I_F = 700 \text{ mA}$	-	± 60	-	deg.
Luminous Flux	Ф۷	$I_F = 700 \text{ mA}$	140	-	160	lm
Color Temperature		$I_F = 700 \text{ mA}$	2800	-	3600	K
Forward Voltage	U _F	$I_{\rm F} = 700 {\rm mA}$	3.2	-	4.0	V

Device Materials

Item	Material
Foundation	Plastic
Lens	Acryl
Electrodes	AgCu
Heat Sink	AgCu





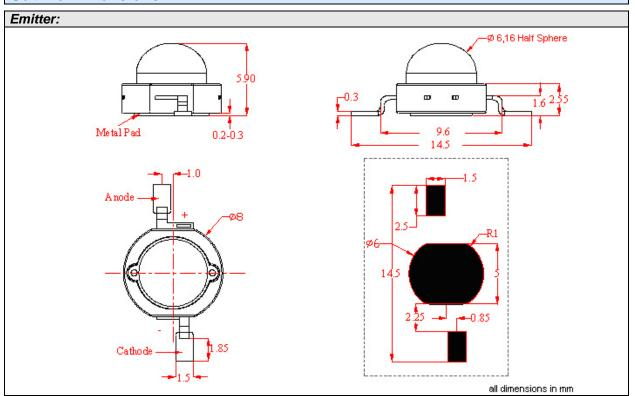
ROITHNER LASERTECHNIK GIRDH

WIEDNER HAUPTSTRASSE 76

1040 VIENNA TEL. +43 I 586 52 43 -0, FAX. -44, OFFICE@ROITHNER-LASER.COM



Outline Dimensions



Static Electricity

LEDs are very sensitive to static Electricity and surge voltage. It is recommended to wear a wristband or an anti-electrostatic glove whenever handling the LEDs

All devices, equipment, and machinery that is used when handling the LEDs must be grounded properly.



Heat Generation

It is advised to operate these LEDs at a reasonable low temperature for long lifetime and stability. High operating temperature will result in premature degradation and shortened lifetime.







Soldering Conditions

Reflow Soldering:

APG2C3 LEDs have a maximum storage temperature of 85°. Therefor it is not possible to use a reflow soldering process for array assembly!

Hot Bar Soldering:

A Hot Bar Soldering process is recommended when soldering APG2C1 emitters. This process will only transfer heat to the leads and avoids overheating the emitter which will damage the device. In order to transfer sufficient heat from the hot bar to the device, following parameters must be carefully considered:

- Amount of flux
- Pressing force of solder tip
- Hot bar temperature

For the standard assembly process, following parameters should be maintained:

Hot Bar temperature: 330 °C
Force of Hot Bar. 40 N
Soldering time: 1.5 s

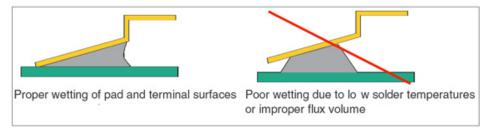
It is recommended to use a copper nickel-plated hot bar mounted to standard temperature controlled soldering equipment.

Manual Hand Soldering:

For prototype build or small series production runs, it is possible to place and solder the emitters by hand. It is therefore recommended to maintain the following parameters:

- Solder Tip Temperature 330 °C
- Soldering time. < 1.5 s
- Junction temperature must be kept below 70 °C

A visual inspection may be used to check the quality of the solder joint



General Soldering Precautions:

- Mechanical stress, shock and vibration must be avoided during soldering
- Only use non corrosive flux.
- Do not apply current to the device until it has cooled down to room temperature after soldering.





ROITHNER LASERTECHNIK GIRDH

WIEDNER HAUPTSTRASSE 76

1040 VIENNA TEL. +43 I 586 52 43 -0, FAX. -44, OFFICE@ROITHNER-LASER.COM



Accessories

Collimating optics, holders, reflectors

polycarbonate optic + optic holder





metalized polycarbonate reflector



